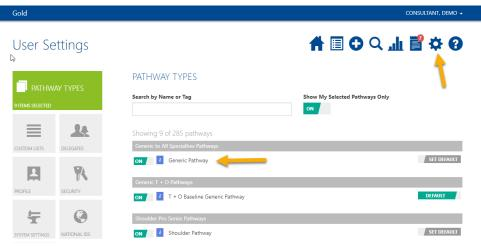
## Manage Pathway Security Levels

Security levels can be changed on a pathway level or for individual patients. They determine how much access other users have to your patients.

To manage security levels for a whole pathway type:

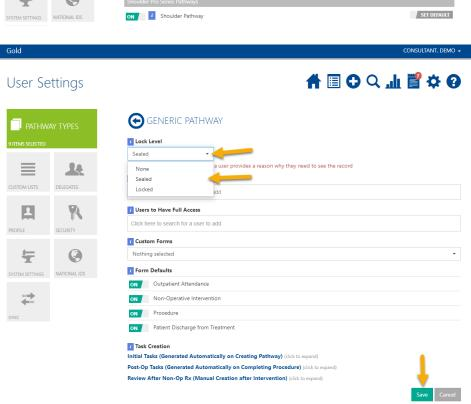
Click Settings then click the pathway required.



Drop down the 'Lock Level' and choose the level you require.

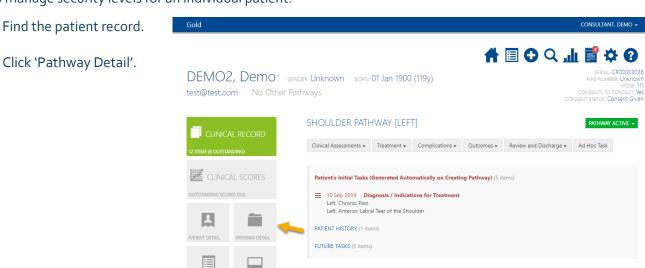
A description of each level will display below the box in red.

When you have chosen the level click Save.





To manage security levels for an individual patient:



Drop down 'Security' and choose the level you require.

Scroll down and click Save.

